


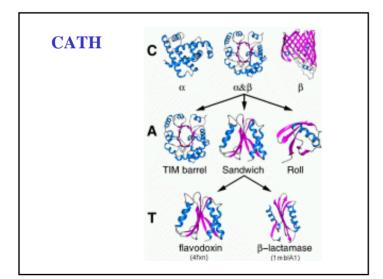
Analy	ze – structure (Ramachandran Plot) and biochemistry
Publis	sh in leading biochemical or structural biology journal
Contr	ibute results (coordinates, etc.) to PDB
***	*********
Data	a Mining
V	isualization programs (Cn3D / RasMol / SwissPDBV / etc)
S	COP – Structural Classification of Proteins
С	ATH – Classification / Arch / Topology



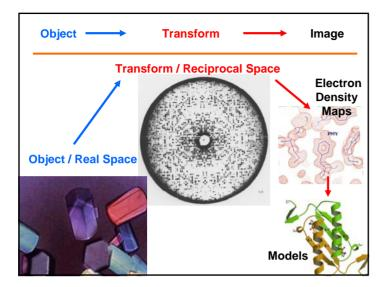
## **CATH - Protein Structure Classification**


**CATH** is a novel hierarchical classification of protein domain structures, which clusters proteins at four major levels: Class (C), Architecture (A), Topology (T), and Homologous (H) Superfamily

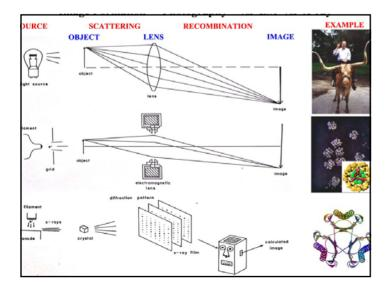
Class, derived from secondary structure content, is assigned for more than 90% of protein structures automatically. Architecture, which describes the gross orientation of secondary structures, independent of connectivities, is currently assigned manually. The topology level clusters structures according to their topological connections and numbers of secondary structures. The homologous superfamilies cluster proteins with highly similar structures and functions. The assignments of structures to toplogy families and homologous superfamilies are made by sequence and structure comparisons.



" <b>I</b> j	<b>X-Ray Crystallography</b> f a picture is worth a thousand words, then a macromolecular structure is priceless to a physical biochemist." – van Holde
Торіс	s:
1. Pr	otein Data Bank (PDB)
	Data mining and Protein Structure Analysis Tools
2. In	age Formation
	Resolution / Wavelength (Amplitude, Phase) / Light Microscopy / EM / X-ray / (NMR
3. X-I	Ray Crystallography
	a) Crystal Growth – Materials / Methods
	b) Crystal Lattices - Lattice Constants / Space Groups / Asymmetric Unit
	c) X-ray Sources – Sealed Tube / Rotation Anode / Synchrotron
	d)Theory of Diffraction - Bragg's Law / Reciprocal Space
	e) Data Collection – Methods / Detectors / Structure Factors
	f) Structure Solution – Phase Problem: MIR / MR / MAD
	h) Refinements and Models
	i) Analysis and presentation of results







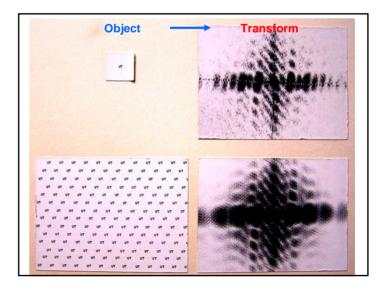


Image (high resolution) UT 117 UT 117 UT UT UT UT UT UT 117 U UT UT UT UT UT u UT UT UT UT UT UT UT UT 117 11 117 UT UT UT UT UT UT UT 117 117 UT 117 UT UT UT UT UT U UT UT 117 UT UT UT UT UT

UT

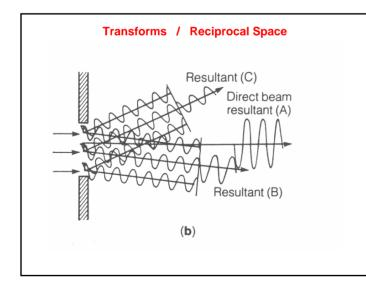
UT

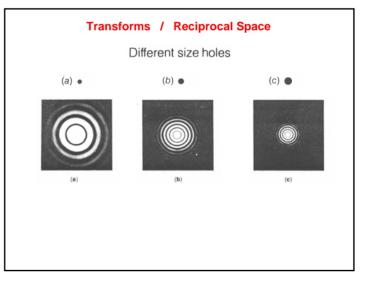
UT

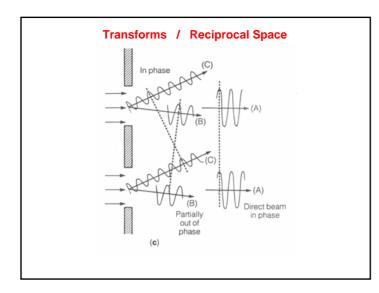
UT

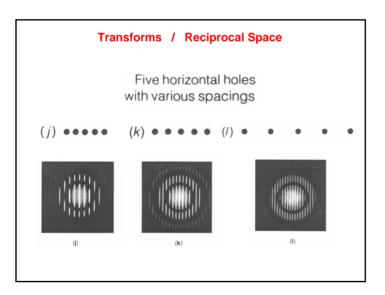
UT UT

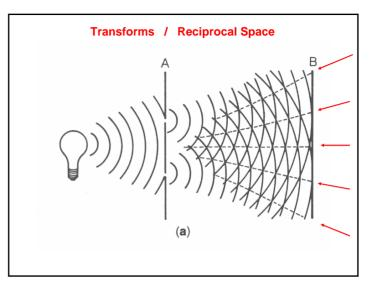
Image (moderate resolution) Image a state of the state o

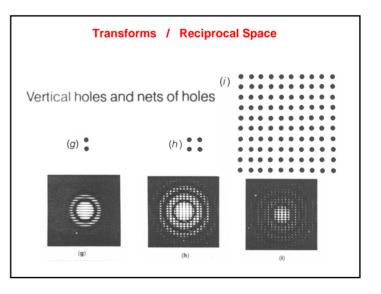




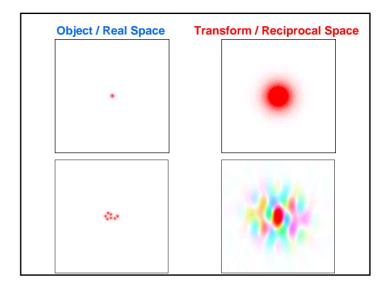


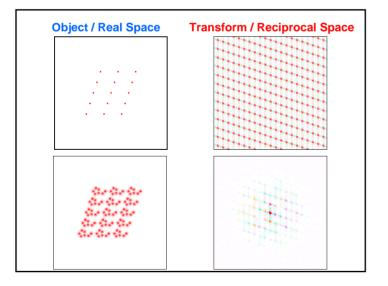


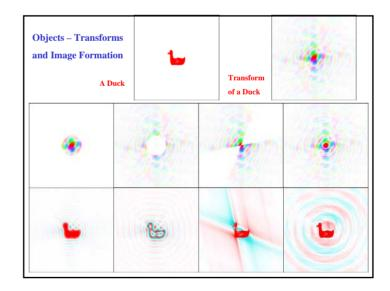





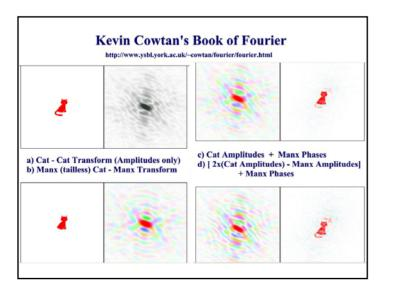
Back Forward Relo	d Home Sea	sch Netscape	A Security	Shop	and a store		N
😻 Bookmarks 🎄 Loca				unap	0.00	💌 🌍 What's	Related
							-
Kevin Cow	tan's Bo	ook of 1	Fourier				
		-					
3360 y 📑		5					
1912 (N 🐣 🔛	<b>2</b>						
This is a book of pictorial	2.4 Econiar Tran	chows These	ana narticuladu cal	errort to o	or own field of	Y may	
crystallography, but shou							
er patamographip, but stot	to be of interest t	io anyone mvoh	ved in signal proc	essing or i	requency doma	in calculations.	
					•		
Contents:			l.york.ac.uk/		•		
Contents: • Introduction	http://				•		
Contents: • Introduction • Book of Crystallog	http://				•		
Contents: • Introduction	http://	/www.ysbl			•		
Contents: Introduction Book of Crystallog Duck Tales and min A little Animal Mage A Tail of Two Cast	http:// apphy sing data. in and cross phas and image restor	/www.ysbl			•		
Contents: • Introduction • Book of Crystallog • Duck Tales and mi • A little Animal Mag	http:// apphy sing data. in and cross phas and image restor	/www.ysbl			•		
Contents: • Introduction • Book of Crystallog • Duck Tales and min • A Itale Animal Mag • A Tail of Two Cate • Arimal Liberation a	http:// aphy sing data. ig and cross phas and image restor nd free-sets.	/www.ysbl			•		
Contents: Introduction Book of Crystallog Duck Tales and min A little Animal Mag A Tail of Two Cast	http:// aphy sing data. ig and cross phas and image restor nd free-sets.	/www.ysbl			•		
Contents: • Introduction • Book of Crystallog • Duck Tales and min • A Itale Animal Mag • A Tail of Two Cate • Arimal Liberation a	http:// aphy sing data. ig and cross phas and image restor nd free-sets.	/www.ysbl			•		
Contents: Introduction Book of Crystallog Duck Takes and min A title Animal Mag A title Animal Mag A title Animal Laberation a Animal Laberation a The Galaxy Other Other topics:	http:// sing data. ig and cross phas and image restor nd free-sets. interesting picture	/www.ysbl	l.york.ac.uk/	~cowta	•		
Contents: Introduction Book of Crystallog Duck Tales and mi A little Animal Mag A Tail of Two Cast Arimal Liberation a The Gallery. Other	http:// sing data. ig and cross phas and image restor nd free-sets. interesting picture	/www.ysbl	l.york.ac.uk/	~cowta	•		
Contents: Introduction Ecok of Crystallog Duck Takes and min A telt Animal Mag A Tell Armal Laberation a Armal Laberation a The Gallery Other Other topics:	http:// sing data. ig and cross phas and image restor nd free-sets. interesting picture	/www.ysbl ing ration. rs. eam about stru	I.york.ac.uk/	<b>∼cowt</b> a maps.	an/fourier/f	ourier.html	














	X-Ray Crystallography
"If	a picture is worth a thousand words, then a macromolecular
	structure is priceless to a physical biochemist." – van Holde
Topics	:
1. Pro	tein Data Bank (PDB)
	Data mining and Protein Structure Analysis Tools
2. Ima	nge Formation
	Resolution / Wavelength (Amplitude, Phase) / Light Microscopy / EM / X-ray / (NMR
3. X-R	ay Crystallography (after NMR)
	a) Crystal Growth – Materials / Methods
	b) Crystal Lattices - Lattice Constants / Space Groups / Asymmetric Unit
	c) X-ray Sources - Sealed Tube / Rotation Anode / Synchrotron
	d)Theory of Diffraction - Bragg's Law / Reciprocal Space
	e) Data Collection – Methods / Detectors / Structure Factors
	f) Structure Solution – Phase Problem: MIR / MR / MAD
	h) Refinements and Models
	i) Analysis and presentation of results